



SISTER DORA AVENUE, BURNTWOOD

# SISTER DORA AVENUE, BURNTWOOD, STAFFORDSHIRE, WS7 9QD







#### **Ground Floor**

#### **Entrance Hall**

Enter via a composite/partly double glazed front door and having a central heating radiator, ceiling spotlights, tiled flooring, a carpeted stairway leading to the first floor, decorative panelling to part of the walls, solid wood cottage style doors opening to the kitchen and downstairs WC and a solid wood/glazed cottage style door opening to the lounge.

#### Lounge

## 13' 9" x 13' 11" (4.190m x 4.248m)

Having a uPVC/double glazed window to the rear aspect, uPVC/double glazed French doors also to the rear aspect opening to the conservatory, ceiling spotlights, two central heating radiators, solid wood flooring, a storage cupboard and a feature media wall which has a wall mounted, electric, living flame fire and a television aerial point.

#### Conservatory

## 16' 0" x 15' 5" (4.885m x 4.692m)

Being constructed from a low-level brick wall base and uPVC/double glazed windows to the side and rear aspects and having a ceiling light point, a log burner, a central heating radiator, tiled flooring and uPVC/double glazed French doors to the rear aspect opening to the garden.

## Kitchen

# 9' 6" x 6' 11" (2.903m x 2.120m)

Being fitted with a range of wall, base and drawer units with laminate work surface over and matching upstands and having a uPVC/double glazed window to the rear aspect, ceiling spotlights, a built-under electric oven with an induction hob, an integrated extraction unit over and a glass splashback behind, a porcelain, Belfast style sink with a mixer tap fitted, an integrated washing machine, an integrated, upright fridge/freezer, a microwave integrated in a wall cabinet and tiled flooring.

#### **Downstairs WC**

Having an obscured uPVC/double glazed window to the front aspect, a WC, a wash hand basin with a mixer tap fitted and under-sink storage, a ceiling light point, decorative dado railing and laminate flooring.

### First Floor

#### Landing

Having a uPVC/double glazed window to the side aspect, a ceiling light point, access to the loft space via a loft ladder, carpeted flooring, an airing cupboard and doors opening to the three bedrooms and the family a bathroom.

### **Bedroom One**

### 8' 10" x 11' 5" (2.698m x 3.492m)

Having a uPVC/double glazed window to the front aspect, ceiling spotlights, a central heating radiator, carpeted flooring, a built-in wardrobe with double doors, a television aerial point and a door opening to the en-suite shower room.

### **En-suite Shower Room**

Having an obscured uPVC/double glazed window to the front aspect, ceiling spotlights, a central heating towel rail, a WC, a wash hand basin, vinyl flooring, a shaver point, an extraction unit and a glass shower cubicle with an electric shower installed.

#### **Bedroom Two**

# 13' 6" x 8' 5" (4.122m x 2.576m)

Having two uPVC/double glazed windows one to the front aspect and one to the rear aspect, a ceiling light point, a central heating radiator and carpeted flooring.

#### **Bedroom Three**

### 8' 9" x 7' 3" (2.670m x 2.219m)

Having a uPVC/double glazed window to the rear aspect, a ceiling light point, a central heating radiator and carpeted flooring.

## **Family Bathroom**

Having an obscured uPVC/double glazed window to the rear aspect, ceiling spotlights, a central heating towel rail, a WC, a wash hand basin with a mixer tap fitted, fully tiled walls, tiled flooring, an extraction unit and an L-shaped bath with a side-mounted mixer tap fitted, a thermostatic shower over and a glass shower screen installed.

#### Outside

## Front

Having a tarmac driveway suitable for parking multiple vehicles, a storm porch over the front entrance, a low-level hedge, courtesy lighting, a cold-water tap, a carport leading to and giving access to the garage and access to the rear of the property via a wooden side gate.

## Garage

### 16' 6" x 8' 1" (5.032m x 2.467m)

A detached garage, which has power, lighting, an up and over door to the front aspect and a uPVC/double glazed door to the side aspect allowing access to the rear garden.

#### Rear

A large garden which has a raised, decked area, a lawn, decorative gravel pathways, planted borders, courtesy lighting and access to the front of the property via a wooden side gate.



























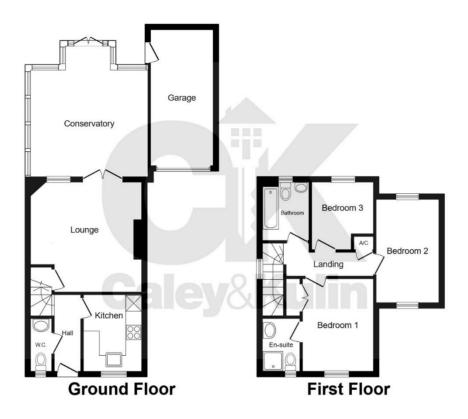








\* An immaculately presented family home located on a very desirable residential estate \*



This plan is for illustration purposes only and may not be representative of the property. Plan not to scale. Powered by PropertyBox

To view this property please contact Caley & Kulin on: **Cannock:** 01543 396880 **Stafford:** 01785 559880

Wolverhampton: 01902 953923 E-mail: info@candk.co.uk

Staffordshire House, Clay Street, Penkridge, Stafford, ST19 5AF

View this property online candk.co.uk

Council Tax Band: C EPC Rating: D Tenure: Freehold



Find us on facebook facebook.com/candk.co.uk





These particulars are not to form part of a Sale Contract owing to the possibility of errors and/or omissions. Prospective purchasers should therefore satisfy themselves by inspection or otherwise as to their correctness. All fixtures, fittings, chattels and other items not mentioned are specifically excluded unless otherwise agreed within the Sale Contract documentaries or left in situ and gratis upon competition. The property is also sold subject to rights of way, public footpaths, easements, wayleaves, covenants and any other matters which may affect the legal title. The Agent has not formally verified the property's structural integrity, ownership, tenure, acreages, estimated square footage, planning/building regulations status or the availability/operation of services and/or appliances. Therefore prospective purchasers are advised to seek validation of all the above matters prior to expressing any formal intent to purchase.

